# Journal of Pharmaceutical and Scientific Innovation



www.jpsionline.com

**Research Article** 

# ISOLATION AND CHARACTERIZATION OF NOVEL COMPOUNDS FROM FRUITS OF ZANTHOXYLUM LIMONELLA

K.V. Arun Kumar<sup>1</sup>\*, M. Paridhavi<sup>2</sup> <sup>1</sup>Research Scholar, Karpagam University, Coimbatore, India <sup>2</sup>Department of Pharmacognosy, Rajiv Gandhi Institute of Pharmacy, Trikaripur, Kasaragod, Kerala, India \*Corresponding Author Email: arunsgenome@yahoo.co.in **DOI:** 10.7897/2277-4572.033152 Published by Moksha Publishing House. Website www.mokshaph.com All rights reserved.

Received on: 10/05/14 Revised on: 16/06/14 Accepted on: 20/06/14

#### ABSTRACT

The ethyl acetate fraction of methanolic extract of the fruits of *Zanthoxylum limonella* upon column chromatography resulted three compounds, Stigmast-5en-3-ol-3-o-arbinopyranosyl-2-deconate  $(z_1)$ ,  $\beta$ -sitosterol  $(z_2)$  and Stigmast-5-en-3-ol-3-o-rhamnopyranosyl-2'-octanoate  $(z_3)$ . Among them,  $\beta$ -sitosterol is a well known phytoconstituent for its medicinal value, but relevant data of other two are unavailable. **Keywords:** *Zanthoxylum limonella* fruits, Isolation, Characterization

## INTRODUCTION

Zanthoxylum limonella is a deciduous and evergreen tree in Rutaceae family, native to warm temperate and sub- tropical areas worldwide. Various parts of Z. limonella are used as traditional medicine in India. The bark is bitter and used as a tonic to cure rheumatism. Essential oil extracted from the fruit is commonly known as 'Mullilam oil', frequently used as anti-inflammatory, anti- septic, anti-cholera, antidiarrhoeal and hypo-cholesterolemic. Several alkaloids have been isolated from stem bark and one main compound isolated was leopol. Vitamin E and aromatic components have been isolated from seed oil<sup>1-7</sup>.

## MATERIALS AND METHODS

Soxhlation was conducted by using Borosil soxhlet extractor. Melting points were determined on Labard melting point apparatus, FTIR spectra were recorded on Spectrum 400, Perkin Elmer. UV spectra were measured on UV-visible spectrophotometer UV-1800, Shimadzu. <sup>1</sup>H NMR was recorded on Bruker avance II 400 NMR spectrophotometer in solvents CDCl<sub>3</sub> and DMSO. Mass spectra were obtained on a TOF MS instrument.

## **Isolation and Characterization**

Fruits of *Zanthoxylum limonella* was purchased from local market in Kerala, India and authenticated by NISCAIR [authentication number - 1283/87]. 3 Kg of the coarse powdered drug was used for the extraction. Following general method (page no. 268) was employed <sup>8-12</sup>.

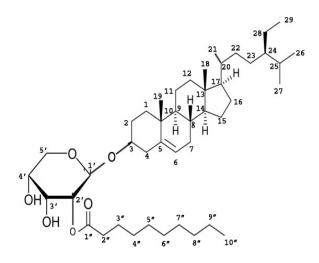
The total yield of extract was 69 g for 3 kg of the powder. The extract was subjected to column chromatography and elution was carried out successfully with 100 ml portions, each of toluene along with graded mixtures of solvents in a ratio like toluene:chloroform (95:5, 90:10, 85:15 up to 100 % chloroform). Similar graded mixtures of chloroform:ethyl acetate and ethyl acetate: methanol were employed<sup>13-15</sup>. The fractions were combined based on their TLC pattern and individual compounds were further purified by preparative thin layer chromatography on silica gel G (for TLC)<sup>16-19</sup> in the presence of chloroform:methanol (9:1, 8:2, 7:3 and chloroform 100 %) as mobile phase; afforded three compounds namely Stigmast-5en-3-ol-3-o-arbinopyranosyl-2'deconate(z1),  $\beta$ -sitosterol (z2) and sitosteryl rhamnosyl caprylate(z3).20-21

## **RESULTS AND DISCUSSION**

#### Compound z1 (Stigmast - 5en-3-ol-3-o-arbinopyranosyl

-2'- deconate): Red colored crystalline substance; R<sub>f</sub> Value 0.82 in chloroform : methanol (9:1); m.p. 80-85<sup>o</sup>C; UV  $\lambda_{max}$ 381 nm (methanol); IR v<sub>max</sub> (KBr): 3435, 2926, 2855, 1734, 1639, 1457, 1378, 1247, 1169, 1080, 1039, 722 cm<sup>-1</sup>; <sup>1</sup>HNMR (CDCL<sub>3</sub>, 400MH<sub>Z</sub>): δ 5.48 (1H, m, H-6), 5.44(1H, brm, H-1'), 4.64-3.98 (3×1H, m, H-2', H-3', H-4'), 4.14 (1H, m, 4<sup>1</sup>-OH), 3.80 (1H, d, J=7.06H<sub>Z</sub>,3<sup>1</sup>-OH), 3.71(1H, brm, H-3), 3.59 (2H, t,  $J = 7.2H_Z$ ,  $H_2$ -5'), 2.67 (3H, brs, H-8, H-9, H-14), 2.59-1.67 (12H, 6×CH<sub>2</sub>, H<sub>2</sub>-1, H<sub>2</sub>-2, H<sub>2</sub>-4, H<sub>2</sub>-7, H<sub>2</sub>-11, H<sub>2</sub>-12), 2.46 (3H, m, H-20, H-24, H-25), 2.42 (1H, dd, J = 1.98, 4.12H<sub>Z</sub>, H-17), 2.24 (2H, t,  $J = 7.2H_Z$ , CH<sub>2</sub>-2"), 1.46 (4H, brm, H<sub>2</sub>-15, H<sub>2</sub>-16), 1.37 (6H, m, H<sub>2</sub>- 22, H<sub>2</sub>-23, H<sub>2</sub>-28), 1.26 (14H, brs, 8×CH<sub>2</sub>, H<sub>2</sub>-3", H<sub>2</sub>-4", H<sub>2</sub>-5", H<sub>2</sub>-6", H<sub>2</sub>-7", H<sub>2</sub>-8", H<sub>2</sub>-9"), 1.18 (3H,brs, Me-19), 1.02 (3H, d,  $J = 6.5H_Z$ , Me-21), 0.89 (3H, d,  $J = 6.5 H_Z$ , Me- 26), 0.84 (3H, d, J = $6.1H_Z$  Me-27), 0.80 (3, d, J =  $6.3H_Z$ , Me-29), 0.75 (3H, brs, Me-18), 0.71 (3H, t,  $J = 7.1H_z$ , Me-10"); LC – MS m/z (rel.int) :700  $[M]^+$  (C<sub>44</sub>H<sub>76</sub>O<sub>6</sub>) (7.4), 685 (17.9), 663 (9.7), 639 (6.4), 595 (7.5),551 (10.3), 507 (10.1), 463 (11.2), 413 (51.0), 367 (13.1), 349 (47.9), 333 (100), 288 (29.6), 279 (8.1), 133 (5.2).

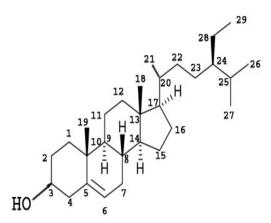
K.V. Arun Kumar et al: Isolation and characterization of novel compounds from fruits of Zanthoxylum limonella



Compound z<sub>1</sub> (Stigmast-5en-3-ol-3-o-arbino pyranosyl -2'-deconate)

**Compound z<sub>2</sub> (Stigmast - 5-en-3-ol) (β- sitosterol):** Red colored crystalline substance; R<sub>f</sub> Value 0.5 in chloroform : methanol (9:1); m.p.144-147<sup>0</sup>C; 297 UV  $\lambda_{max}$  nm (methanol); IR v max (KBr): 3433, 2925, 2854, 2090, 1640,1553, 1458, 1404, 1080, 667 cm<sup>-1</sup>; <sup>1</sup>HNMR (DMSO-d<sub>6</sub>, 400MH<sub>Z</sub>): δ 5.25 (1H, m, H-6), 3.52 (1H, brm, W<sub>1/2</sub>18.4H<sub>Z</sub>, H-3), 2.91 (1H, OH), 2.88 (3H, brs, H-8, H-9, H-14), 2.87-1.51 (12H, 6×CH<sub>2</sub>, H<sub>2</sub>-1, H<sub>2</sub>-2, H<sub>2</sub>-4, H<sub>2</sub>-7, H<sub>2</sub>-11, H<sub>2</sub>-12), 2.28 (3H, m, H-20, H-24, H-25), 2.02 (1H, dd, J=1.98,

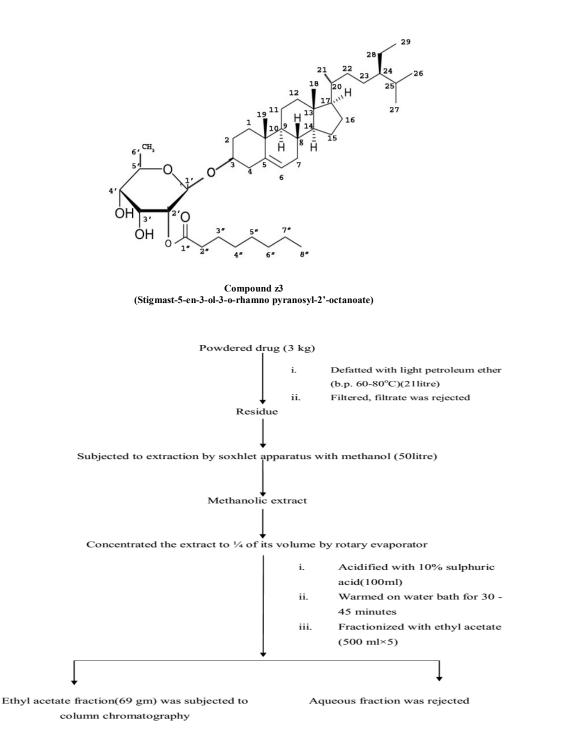
4.12 $H_z$ , H-17), 1.51 (4H, brm, H<sub>2</sub>-15, H<sub>2</sub>-16), 1.39 (6H, m H<sub>2</sub>-22, H<sub>2</sub>-23, H<sub>2</sub>-28), 1.05 (3H, brs, Me-19), 0.95 (3H, d, J=6.2 $H_z$ , Me-21), 0.89 (3H, d, J=6.6 $H_z$ , Me-26), 0.82 (3H, d, J=6.5 $H_z$ , Me-27), 0.80 (3H, d, J=6.1 $H_z$ , Me-29), 0.71(3H, brs, Me-18); LC – MS m/z (rel.int): 414 [M]<sup>+</sup> (C<sub>29</sub>H<sub>50</sub>O) (41.2),408 (9.4),403 (11.8), 395 (13.5),390 (41.6), 382 (9.0), 376 (46.6), 367 (42.9),360 (100), 351 (23.9),346 (75.9), 333 (29.6), 328 (16.9), 292 (34.8), 253 (16.6), 212 (8.2),127 (30.0).,



Compound z<sub>2</sub> (Stigmast-5-en-3-ol) (β- sitosterol)

**Compound z<sub>3</sub> (Stigmast-5-en-3-ol-3-o-rhamnopyranosyl -2'-octanoate):** Blue colored crystalline substance;  $R_f$  Value 0.82 in 100 % CHCl<sub>3</sub>; m.p.102-107<sup>o</sup>C; UV  $\lambda_{max}$  234 nm (methanol); IR  $v_{max}$  (KBr): 3431, 2921, 2851, 1740, 1631, 1462, 1377, 1080, 774, 463 cm<sup>-1</sup>; <sup>1</sup>HNMR (DMSO-d<sub>6</sub>,400MH<sub>Z</sub>):  $\delta$  5.45 (1H,m, H-6), 5.27 (1H, brm, H-1'), 4.53(1H, m, 4<sup>1</sup>-OH), 4.5-3.80 (4×1H, m, H-2', H-3', H-4', H-5"), 3.80 (1H,D, J=7.06H<sub>Z</sub>, 3<sup>1</sup>-OH), 3.66 (1H,brm,H-3), 2.63 (3H, brs, H-8, H-9, H-14), 2.51-1.61 (12H,6 × CH<sub>2</sub>, H<sub>2</sub>-1, H<sub>2</sub>-2, H<sub>2</sub>-4, H<sub>2</sub>-7, H<sub>2</sub>-11, H<sub>2</sub>-12), 2.50 (3H, m, H-20, H-24, H-25), 2.41 (1H,dd, J=1.98, 4.12H<sub>Z</sub>, H-17), 2.30 (2H, t, J=7.1H<sub>Z</sub>, H<sub>2</sub>-2"), 1.48 (4H, brm, H<sub>2</sub>-15, H<sub>2</sub>-16), 1.35 (6H, m, H<sub>2</sub>-22, H<sub>2</sub>-23, H<sub>2</sub>-28), 1.21 (10H, brs, 5×CH<sub>2</sub>, H<sub>2</sub>-3", H<sub>2</sub>-4", H<sub>2</sub>-5", H<sub>2</sub>-6", H<sub>2</sub>-7"), 1.16 (3H, brs, Me-19), 1.02 (3H, d, J=6.1H<sub>Z</sub>, Me-21), 0.90 (3H, d, J=6.6H<sub>Z</sub>, Me-26), 0.85 (3H,d, J=6.4H<sub>z</sub>, Me-7), 0.80 (3H, d, J=6.5H<sub>z</sub>, Me-29), 0.76 (3H, brs, Me-18), 0.68 (3H, t, J=7.3Hz, Me-8"), 0.78 (3H, brs, Me-6'); LC-MS m/z (rel.int):  $686[M]^+$  (C<sub>43</sub>H<sub>74</sub>O<sub>6</sub>) (14.3), 663(11.5), 595(23.27), 640(9.0), 633 (10.4), 619(8.1), 605(9.2), 575(8.2), 551(29.2), 531(10.7), 507(28.07), 487(13.9), 449(6.6), 463(28.6), 399(13.8), 437(9.4), 413(100), 375(15.3), 360(46.0), 331(9.8), 301(86.1), 274(15.1), 169(4.5), 149(8.8), 117(5.7).

K.V. Arun Kumar et al: Isolation and characterization of novel compounds from fruits of Zanthoxylum limonella



#### CONCLUSION

Upon characterization with the help of spectral data proved the presence of  $\beta$ - sitosterol, Stigmast-5en-3-ol-3-oarbinopyr- anosyl-2'-deconate and Stigmast-5-en-3-ol-3-orhamno pyranosyl -2'-octanoate. They are being first reported from *Zanthoxylum limonella* fruits, in which  $\beta$ - sitosterol is common in many plants. The other two compounds seem to be esters of sitosterol but relevant data are unavailable. However, other spectral studies like <sup>13</sup>C NMR and 2D experiments (COSY NMR) are essential to confirm structure of these compounds.

#### ACKNOWLEDGEMENT

The authors extend their sincere thanks to Karpagam University, Coimbatore, India and Rajiv Gandhi Institute of Pharmacy, Trikaripur, India.

#### REFERENCES

- Tempesta MS and King S. Tropical plants as a source of new pharmaceuticals. Pharmaceutical Manufacturing International 1994; 2(8): 47-50.
- Olila D, Olwa Odye B and Opuda Asibo J. Screening of extracts of Zanthoxylum chalybeum and Warburgia ugandensis for activity against measles virus (Swartz and Edmonston strains) in vitro. African Health Sciences 2002; 2(1): 2–10.
- Oscar Javier Patino L, Juliet Angélica Prieto R and Luis Enrique Cuca S. *Zanthoxylum* Genus as Potential Source of Bioactive Compounds. Bioactive Compounds in Phytomedicine 2012; 5(9): 183-188.
- Y Shi DX, Li ZD. Activity of *Zanthoxylum* species and their compounds against oral pathogens. Chinese Journal of Natural Medicines 2005; 3(4): 248-251.
- Jain SK. Ethno botany and research on medicinal plants in India. Ciba Found Sympos 1994; 185(1): 153–64.
- Carrubba A and Scalenghe R. The scent of Mare Nostrum: medicinal and aromatic plants in Mediterranean soils. Journal of the Science of Food and Agriculture 2012; 92(6): 1150-1170. http://dx.doi. org/10.1002/jsfa.5630
- Attar UR Rahman, Iqubal Choudhary M, Riaz Khan M, Shajia Anjum, Afgan Farooq and Zafar Iqubal M. New steroidal alkaloids from *Sarcococca salinga*. Journal Natural products 2000; 63(1): 1364-1368. http://dx.doi.org/10.1021/np990108w
- 8. Chopra RN, Nayer SL and Chopra IC. Glossary of Indian Medicinal Plants 1992; 3(1): 38.
- 9. Fabricant DS and Farnsworth NR. The value of plants used in traditional medicine for drug discovery. Environmental health

perspectives 2001; 109(1): 69. http://dx.doi.org/10.1289/ ehp.01109s169

- Hoslettmann K, Hoslettmann M, Marston M. Preparative chromatography techniques applications in natural product isolation 1997; 2(1): 523-525.
- 11. Kamboj VP. Herbal medicine. Current Science 2000; 78(1): 35-39.
- Khandalwal KR. Practical Pharmacognosy Techniques and experiments 2008; 19(1): 149-156.
- 13. Kokate CK. Practical Pharmacognosy 1997; 4(1): 53, 123-124, 127.
- 14. Kokate CK, Purohit AP and Gokhale SB, Pharmacognosy 34(1): 107.
- 15. Peach K and Traly MV. Modern method of plant analysis 1979; 1(1): 1-2.
- Schütz K, Carle R and Schieber A. Taraxacum a review on its phytochemical and pharmacological profile. Journal of Ethnopharmacology 2006; 107(3): 313-323. http://dx.doi.org/10.1016 /j.jep.2006.07.021
- 17. Springob K and Kutchan TM. Plant-derived Natural Products. Springer US 2009; 23(9): 3-50.
- Tapsell LC, Hemphill I, Cobiac L, Sullivan DR, Fenech M, Patch CS, Roodenrys SJ and Inge KE. Health benefits of herbs and spices: the past, the present, the future. Faculty of Health and Behavioural Sciences – Papers 2006; 185(4): 4–24.
- 19. Wallis TE. Text Book of Pharmacognosy 1985; 1(1): 231-241.
- 20. Williard, Meritt, Dean and Settle. Instrumental methods of analysis 1986; 1(1): 430-453.
- 21. Yamaguchi K. Spectral data of natural products 1970; 1(1): 345-450.

Source of support: Nil, Conflict of interest: None Declared



How to cite this article:

K.V. Arun Kumar, M. Paridhavi. Isolation and characterization of novel compounds from fruits of Zanthoxylum limonella. J Pharm Sci Innov. 2014;3(3):266-269 http://dx.doi.org/10.7897/2277-4572.033152